

VOUCHERS

SET UP VOUCHERS FOR UNIFORMS



When collecting the cost of a uniform in advance with your registration fee, vouchers are a good option to save time figuring out sizes and distributing items. SquadLocker uniforms ship direct to player.

To get vouchers created for your team you will need to get in touch with a SquadLocker expert. They will walk you through the steps below so your team can redeem their pre-paid uniforms using a unique voucher code.

Check out what to expect when setting up vouchers for your team.



- Sign into your account at www.squadlocker.com
- 2. Set up your uniform kit
 Pick your uniform kit and we will create a

Collection for your store.

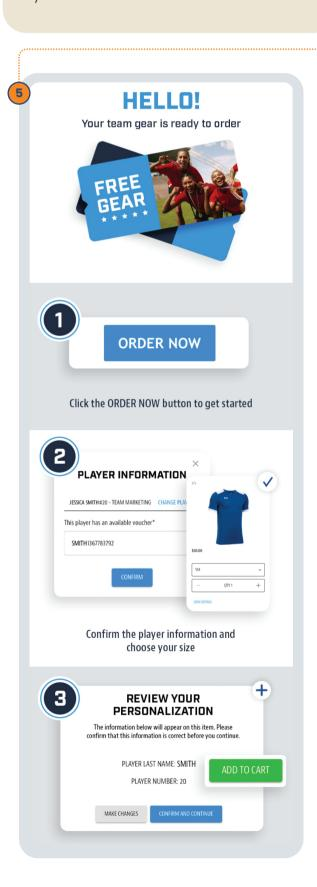
3. Send us your roster
What we need in the file:
FIRST NAME | LAST NAME | NUMBER | EMAIL

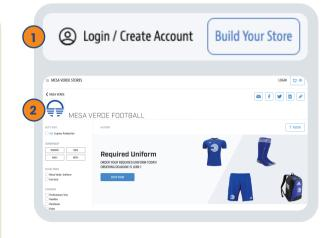
4. Pay for the uniforms

We will email you the invoice and you pay for your uniform kit. Once paid for, we will email your organization inviting them to redeem their uniforms with the voucher.

5. Voucher redemption

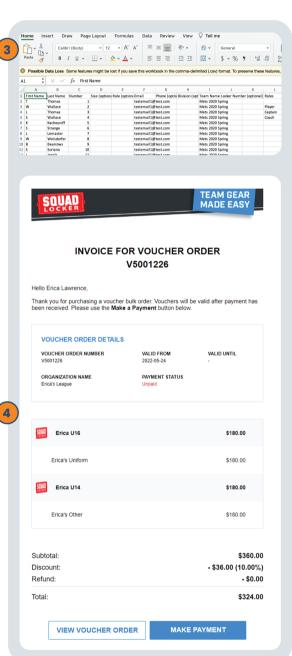
Your team will each get an email with instructions on how to redeem their pre-paid uniform using their unique voucher code. After the voucher is applied to their order, all the team member will have to do is pay for shipping. You will be able to see when team members redeem uniform vouchers right from your dashboard.





Did you want fundraising turned on? If so, we will exclude that from your costs.

Voucher orders do not include fundraising markups. But rest assured, anyone who orders gear without a voucher will have normal fundraising applied.





If you have any questions along the way, you can use the green chat bubble at the bottom of the screen to chat with our Customer Onboarding

Team during business hours!

They can help with store questions, artwork, and sharing tools.

During off hours, please click the Contact Us button to get in touch over email.

CONTACT US



